

Making Sense

Monthly Market Update

Recorded January 30, 2025



Brent Ciliano, SVP Chief Investment Officer



Phillip Neuhart, SVP Director of Market and Economic Research



What are we going to cover?

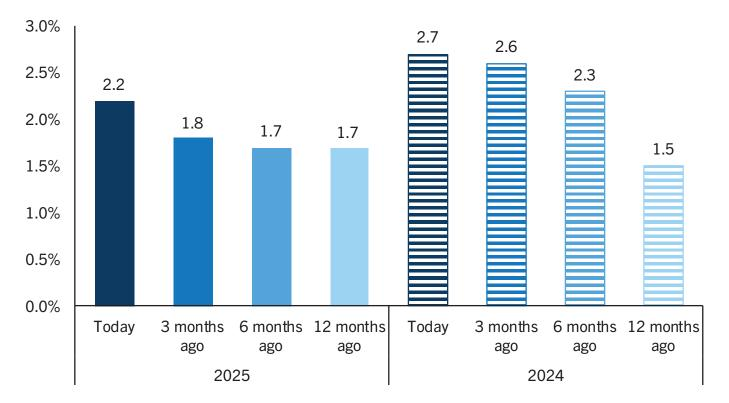
- 1. Economic Update: Growth Outlook | Labor Market | Inflation & Interest Rates
- 2. Market Update: Equity Markets | Fixed Income | Policy Uncertainty



Economic Update

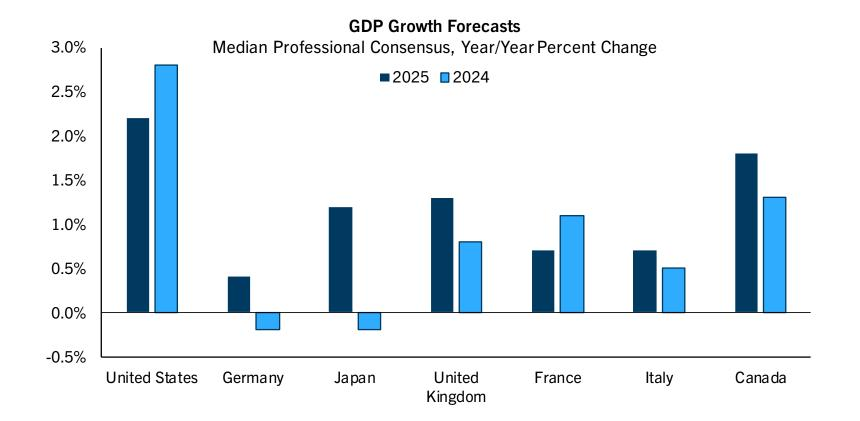
Growth Outlook | Labor Market | Inflation & Interest Rates

The Growth Outlook Is Off to a Strong Start in 2025

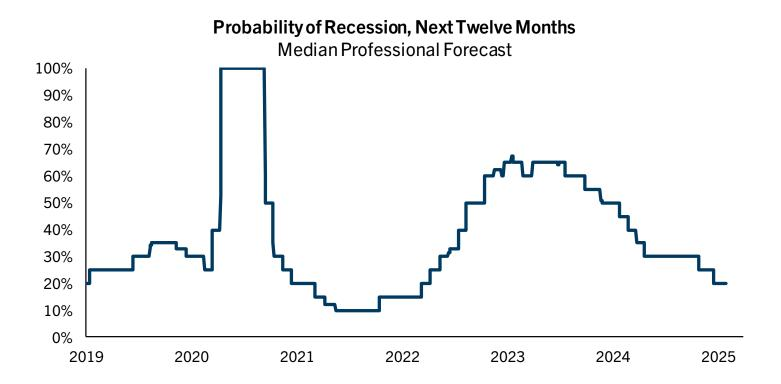


GDP Growth Expectations

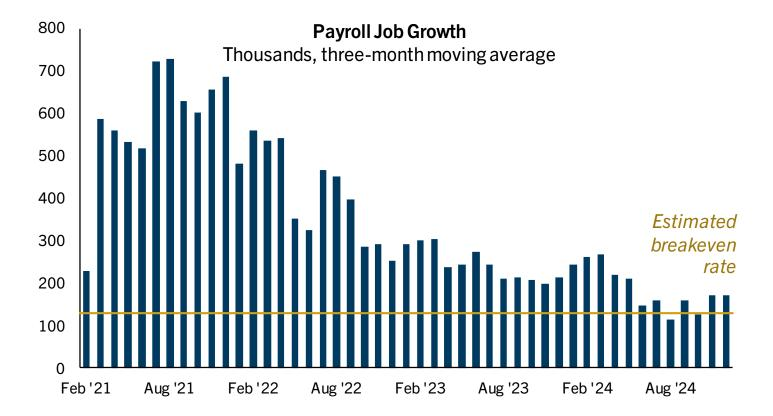
US Economic Growth Towers Over the Other Large Advanced Economies



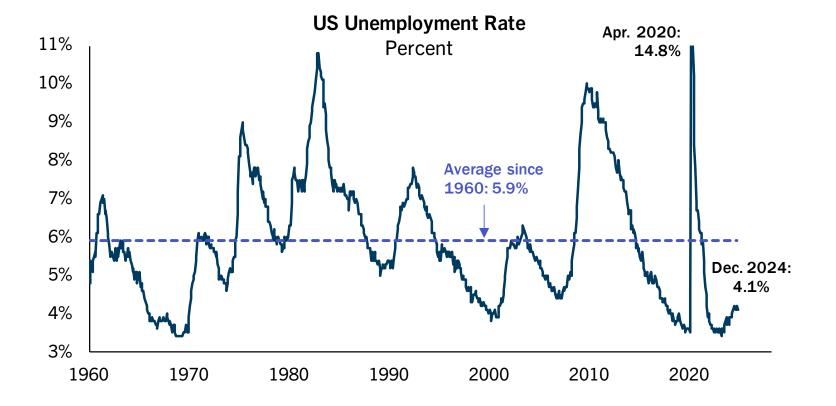
Forecasters See US Recession Risk at Its Lowest in Years



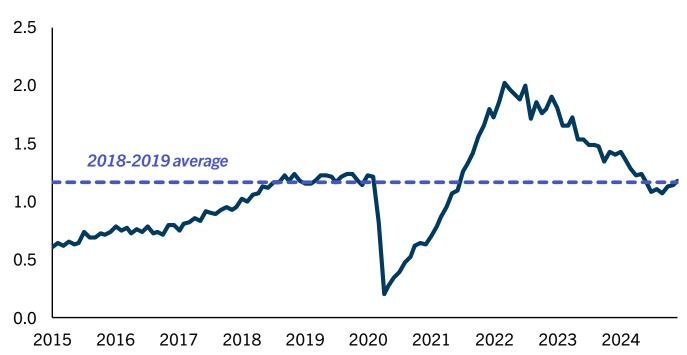
New Payroll Job Growth Is Running at Close to Trend Pace



The Unemployment Rate Has Moved Up...Can It Hold Steady Near 4%?

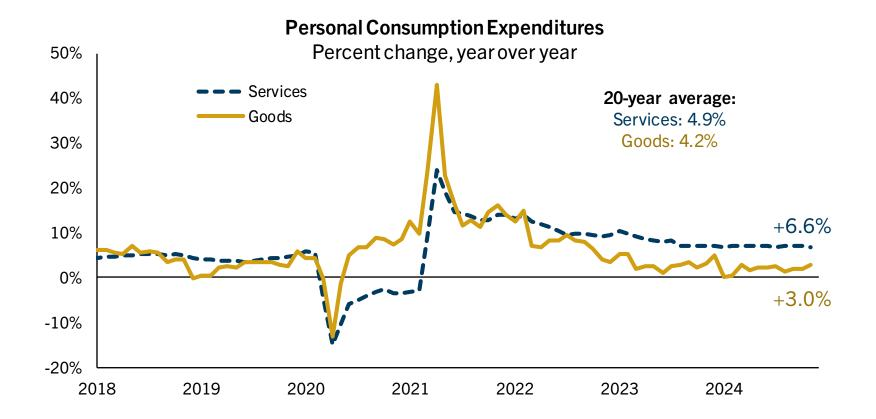


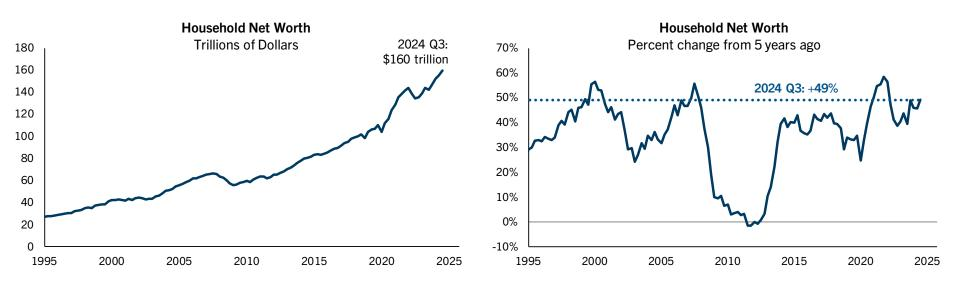
Labor Demand Has Improved on the Margin

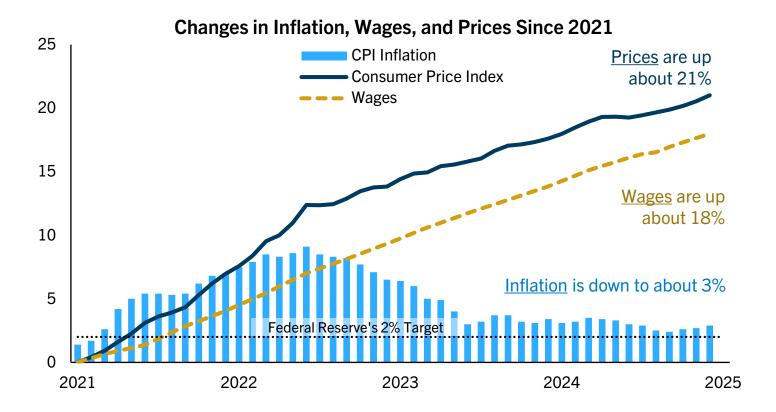


Number of Job Openings Available per Unemployed Worker

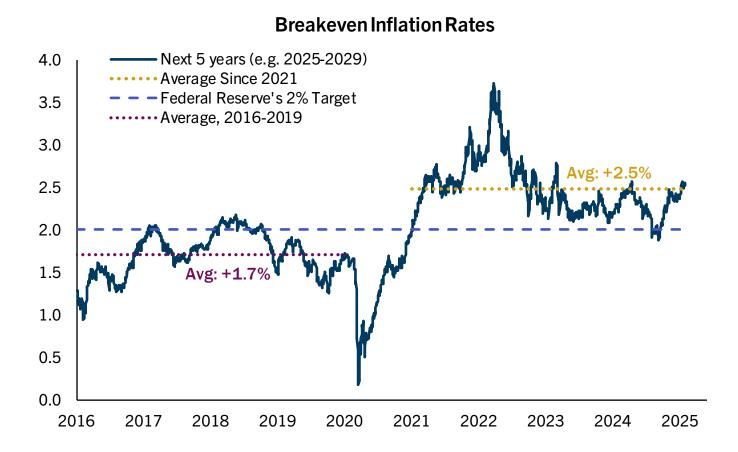
Consumer Expenditures Are Holding Up, Still Led by Services Spending



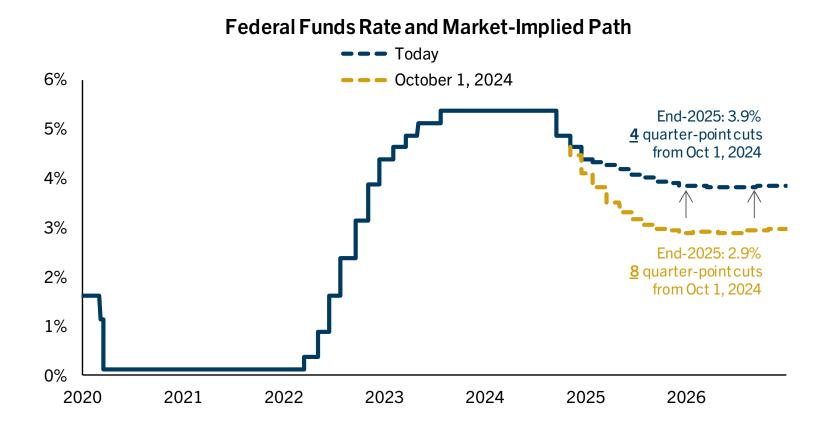




Markets See Future Inflation Running Moderately Above the 2% Target



Markets See the Fed as on Hold and the Funds Rate Declining to Just 3.9%

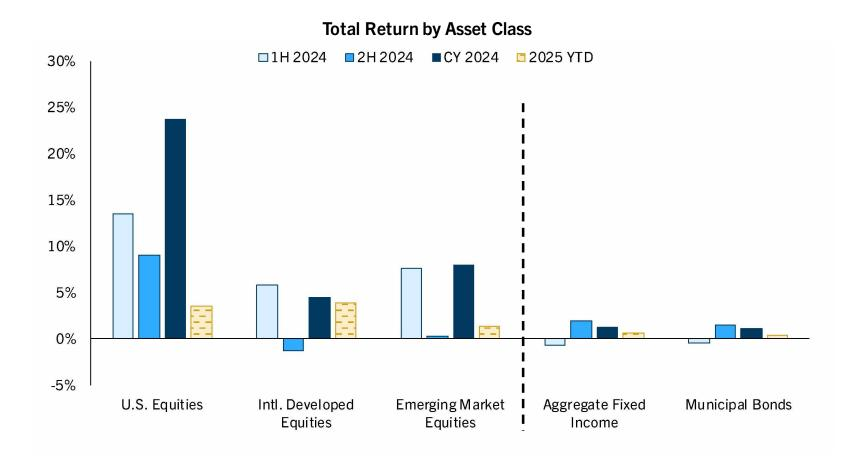


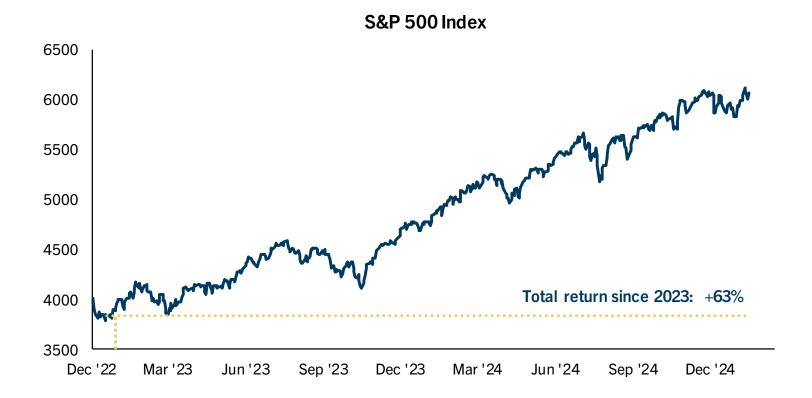


Market Update

Equity Markets | Fixed Income | Policy Uncertainty

Global Markets Last Year

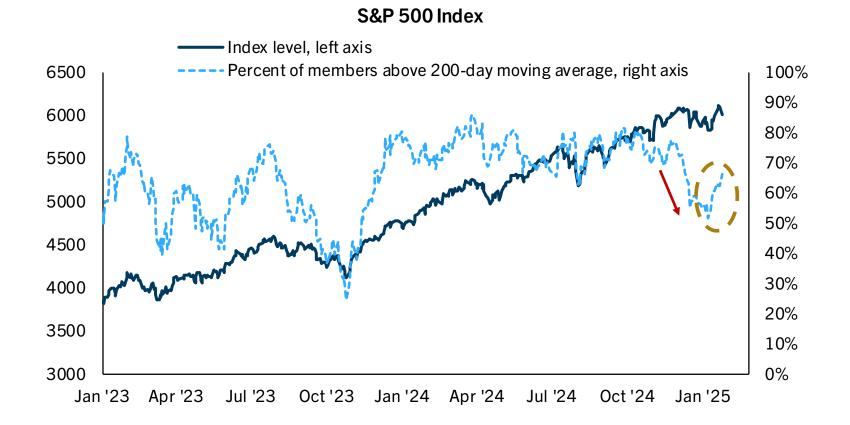




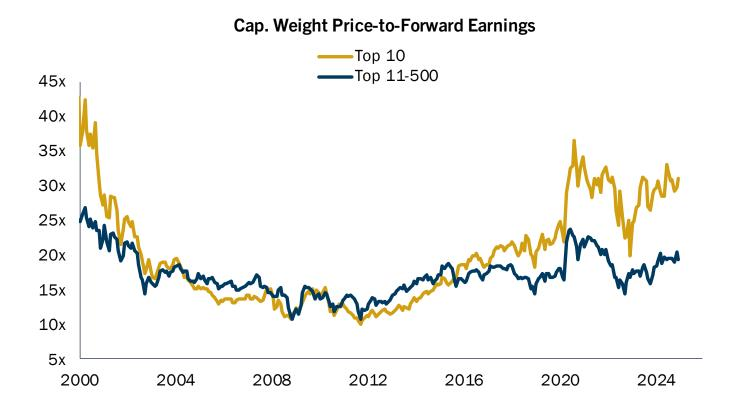
Source: Bloomberg. Data through 1/28/2025.

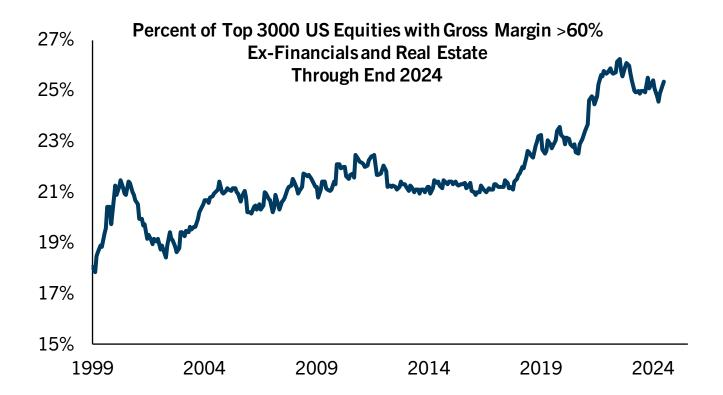
	2024 US Equity Returns As of 12/31/2024				
	Value	Blend	Growth		
Large	15.1%	27.4%	35.2%		
Mid	13.1%	15.3%	22.1%		
Small	8.0%	11.5%	15.1%		

	2025 YTD US Equity Returns				
	As of 01/28/2025				
I	Value	Blend	Growth		
Large	5.0%	3.3%	2.3%		
Mid	3.5%	4.3%	6.5%		
Small	2.2%	2.7%	3.1%		



Source: Bloomberg. Data as of 1/28/2025.





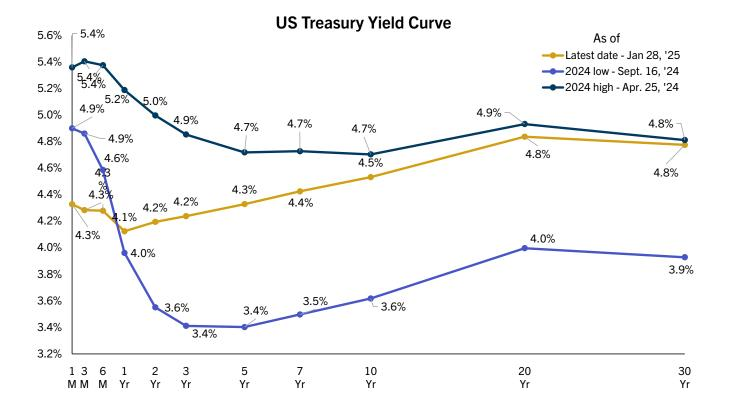
- 2024 estimated growth is **9.5**%
 - Q4 2024: 12.7%
- 2025 estimated growth is 14.8%
- Average growth since 1950 is **7.6**%



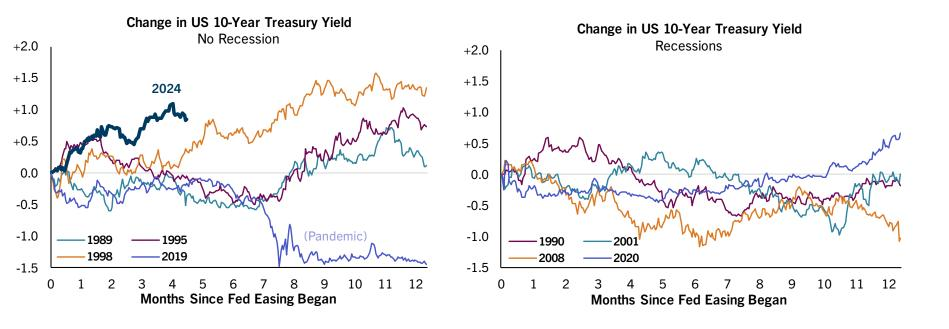
Next Twelve-Month S&P 500 Price Target

	NTM Price Level	Percent Change from 1/28/25
Bear	4,600	-24.2%
Base	6,400	5.5%
Bull	6,900	13.7%

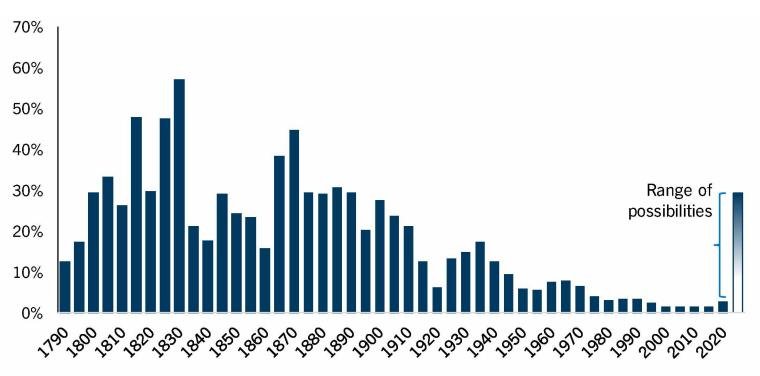
The US Treasury Curve Un-Inverted and Steepened



Yields Have Risen After Previous Mid-Cycle Policy Adjustments



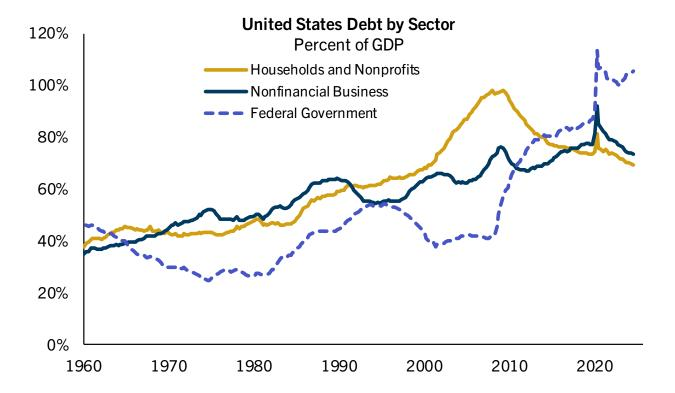
Source: First Citizens Wealth, Bloomberg.

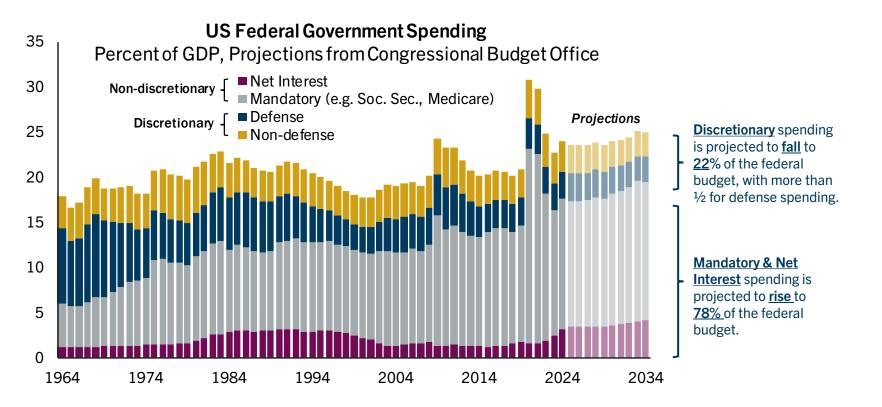


US Weighted Average Effective Tariff Rate

Source: Yale Budget Lab, Historical Statistics of the United States, Bureau of Economic Analysis.

Household Debt Has Improved, But Government Debt Is at Historic Highs





Stay Informed with Our Latest Releases

Making Sense

In Brief | Weekly economic updates

Q&A Videos | Monthly topical discussions

Market updates | Monthly interactive discussions with in-depth market & economic analysis

Articles | Often coinciding with market or economic events



Or visit firstcitizens.com/market-outlook



Important Disclosures

Authors

Brent Ciliano, CFA | SVP, Chief Investment Officer Capital Management Group | First Citizens Bank 8540 Colonnade Center Drive| Raleigh, NC 27615 Brent.Ciliano@firstcitizens.com | 919.716.2650

Phillip Neuhart | SVP, Director of Market & Economic Research

Capital Management Group | First Citizens Bank 8540 Colonnade Center Drive | Raleigh, NC 27615 Phillip.Neuhart@firstcitizens.com | 919.716.2403

Blake Taylor | VP, Market & Economic Research Analyst

Capital Management Group | First Citizens Bank 8540 Colonnade Center Drive| Raleigh, NC 27615 Blake.Taylor@firstcitizens.com | 919.716.7964 This material is for informational purposes only and is not intended to be an offer, specific investment strategy, recommendation, or solicitation to purchase or sell any security or insurance product, and should not be construed as legal, tax or accounting advice. Please consult with your legal or tax advisor regarding the particular facts and circumstances of your situation prior to making any financial decision. While we believe that the information presented is from reliable sources, we do not represent, warrant, or guarantee that it is accurate or complete.

Your investments in securities and insurance products and services are not insured by the FDIC or any other federal government agency and may lose value. They are not deposits or other obligations of, or guaranteed by any bank or bank affiliate and are subject to investment risks, including possible loss of the principal amounts invested.

About the Entities, Brands and Services Offered

First Citizens Wealth™ (FCW) is a marketing brand of First Citizens BancShares, Inc., a bank holding company. The following affiliates of First Citizens BancShares are the entities through which FCW products are offered. Brokerage products and services are offered through First Citizens Investor Services, Inc. ("FCIS"), a registered broker-dealer, Member <u>FINRA</u> and <u>SIPC</u>. Advisory services are offered through FCIS, First Citizens Asset Management, Inc. and SVB Wealth LLC, all SEC registered investment advisers. Certain brokerage and advisory products and services may not be available from all Investment Professionals, in all jurisdictions, or to all investors.

https://www.firstcitizens.com/wealth/disclosures https://www.svb.com/private-bank/disclosures/form-adv/